





Seamless User Experience

The app easily switches between home, switches and remote tabs to enable an effortless user experience.



Set Schedules & Routines

Set your appliances to power on/off at preset timings, create routines for a set of appliances so they can operate in sync without manual operation.



Lock Room Capability

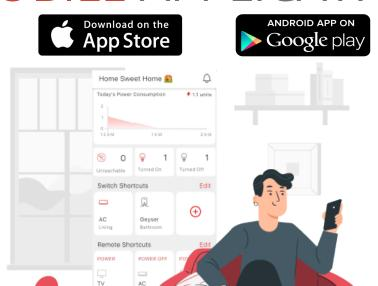
This feature lets the user lock any room in the house via the app, so that he'll be notified of any intrusion immediately.



Share your home access

Share your smart home app access with all other members of your home

MOBILE APPLICATIONS





Scenes

Customize your appliances to create theme based scenes for you whenever you want them to.

Ex: evening scene, birthday scene etc.



Power Tracking Tab

The power tracking tab on the home dashboards displays your hourly and daily power consumption in real time.



Create auto-turn off timers

Set timers on your appliances so they only work for the required duration.



Workflows

Let your appliances make intelligent decisions based on their surroundings.
E.g. Your AC automatically switches on when the room temperature reaches 35 degree Celsius.



Entertainment Guide

Access your TV guide in the app. Set favorites, reminders & stream links on your favorite channels.



Remotes

Use your app as a substitute remote for all your physical IR remotes. Create custom remotes and default remotes

4





RETROFIT+ SWITCHES

The Retrofit+ Switch comes in 2 variants – 4 switch, 5 switch. Every switch contains a fan dimmer control along with normal switch controls. It is packed with an attached sensor module. This switch allows you to control all common home appliances via the Tixa Smart Home app. It also contains a power measurement circuit for live power consumption data of connected appliances in real time.

Features

- Easy to install can be finished in less than 15 minutes.
- In built surge protector to protect your appliances from both high and low voltages.
- Retrofit module No need to modify the existing wiring set-up. The Retrofit+ switch can be installed keeping the existing switches and wiring intact (No modification needed for two way switching).
- It works perfectly with manual switching.
- Comes with built-in dimmer for fans and dimmable LED's. They can be used just like regular dimmers.
- Integrated with google assistant, siri shortcuts and amazon alexa to provide voice control over appliances.
- Can communicate over Wi-Fi and works with / without internet.
- The sensor module comes as a package with the switch to be attached during set-up. It has an inbuilt temperature, light, humidity sensors and an IR blaster.

Appliances you can control











Fans

Led Lights

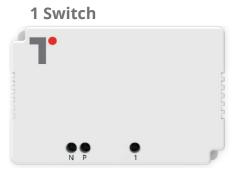
Tube Lights

Bulbs

Sockets

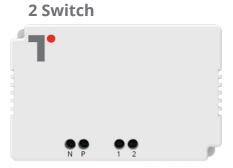
6A current rating. I/P voltage rating: 100-240V, ~50/60Hz

RETROFIT SWITCHES



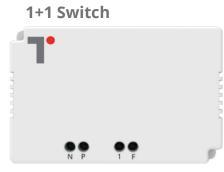
Controls 1 normal load

Dimensions: 57.5mm x 41.5mm x 24mm Power Output: 6A maximum load



Controls 2 normal loads

Dimensions: 57.5mm x 41.5mm x 24mm Power Output: 6A maximum load



Controls 1 normal & fan load


Dimensions: 57.5mm x 41.5mm x 24mm Power Output: 6A maximum load



Controls 2 dimmer loads

Dimensions: 57.5mm x 41.5mm x 24mm Power Output: 6A maximum load

3 Switch



Controls 3 normal loads

Dimensions: 79mm x 51mm x 24mm Power Output: 6A maximum load





Controls 5 normal loads

Dimensions: 79mm x 51mm x 24mm Power Output: 6A maximum load






Controls 3 dimmer loads

Dimensions: 79mm x 51mm x 24mm Power Output: 6A maximum load


RGBW Controller



Controls 1 RGBW LED Strip

Dimensions: 57.5mm x 41.5mm x 24mm


Heavy Duty



Controls 1 heavy load

Dimensions: 57.5mm x 41.5mm x 24mm Power Output: 16A maximum load


Heavy Duty+



Controls 1 heavy load

Dimensions: 57.5mm x 41.5mm x 24mm Power Output: 25A maximum load

Curtain Controller



Controls 1 curtain

Dimensions: 57.5mm x 41.5mm x 24mm Power Output: 6A maximum load

Door Bell Notifier



Controls 1 door bell

Dimensions: 57.5mm x 41.5mm x 24mm
Power Output: 6A maximum load

SMART PLUG

The heavy-duty plug can be used for connecting heavy duty home appliances to the Tixa smart home network. It contains power measurement circuit for dynamic power measurement, inbuilt surge protector and ceramic housing for electrical protection. It can safely operate 6A and 16A rated appliances.



Features

- Suitable for high power consuming devices.
- Has a built-in surge protector to protect appliances from power surges.
- Power monitoring features to measure power drawn by the device in real time.
- Can communicate over Wi-Fi, works with / without internet.
- Comes with manual switching capability.

Appliances you can control











Geyser

Kettle

Iron Box

Coffee Maker

Power rating: 16A I/P voltage rating: 100-240V, ~50/60Hz.

SMART ADAPTER

The travel adapter is a portable Wi-Fi supported plug that can act as a smart plug as well as a smart remote. It has 3 sockets with 6A rating, one 3 pin socket and two 2 pin sockets. It has inbuilt IR sensors for controlling IR appliances.



Features

- Can connect up to 3 appliances at a time.
- Works as a smart remote for TV, Set-top box, AC or any IR remote controlled device.
- Integrated with Google Assistant and Alexa to provide voice control over appliances.
- Since it is portable, it can be carried anywhere for use.
- Can communicate over Wi-Fi and works with / without internet.

Appliances you can control











Set-Top Box

Television

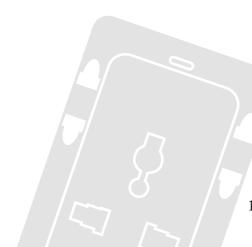
Table Lamp

Table Fan

Mobile

Power rating: 6A

I/P voltage rating: 100-240V, ~50/60Hz.



SMART LOCK

The smart lock lets you open the door with your smartphone. It is a bluetooth enabled lock with a Wi-Fi dongle provision allowing you to lock or unlock doors from anywhere in the world. It will allow you to secure your home so that only authorized people are allowed access to the lock.

Features

- Can be locked / unlocked via app only by authorized users.
- Works with manual keys.
- Has a rechargeable battery life up to 1000 toggles.
- Works on wooden doors, metal doors, security systems.

Appliances you can control





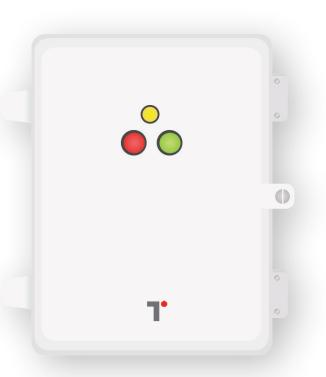


Wooden Doors Metal Doors Security Systems



MOTOR PANEL

The motor panel is available in both 3 phase and single phase versions. It can be used to control water pump at home as well as irrigation pumps. The user can control water pump from anywhere in the world using the mobile app. The panel has a built-in contactor box enabling easy installation. It is designed to protect your motor from dry run, overload, phase reversal and phase failure.



Features

- Can schedule motor on/off timings as per convenience.
- Can operate the motor from anywhere in the world.
- Mobile app to control the motor panel in different regional languages.
- Works with all kinds of agricultural motors.

Power rating: 230V, 50Hz | 415V, 50Hz



PLAY

Play is a universal portable remote which can act as a substitute for all IR remote controlled appliances. It is fitted with four IR blasters which can cover 360 degree radius. Play can be connected to any USB power outlet (mobile chargers) and can be operated easily via Wi-Fi. It can be placed anywhere in the room to control the appliances.



Features

- Ultra-portable, fits right in your pocket.
- The IR blasters covers all appliances within 15m radius.
- Easy configuration takes less than a minute.
- Compatible with almost all electronic brands in the world.
- Integrated with Google Assistant and Amazon Alexa to provide voice control over appliances.
- Can communicate over Wi-Fi and works with/without internet.

Appliances you can control













Television Set-Top Box

Home Theatre

Projector

(1110)

Power rating: 5V/1A. Range: Within 15m range.



CIRCUIT BREAKER



Features

- Smart Wi-Fi connected circuit breakers are protection and utility packed into one device.
- It protects your appliances from surges, overloads & short circuits.
- Operate it remote from the comfort of your phone or voice assistants.
- Comes in 63A Single Phase & 40A, 63A, 100A Three Phase variants.

WE ALSO PROVIDE

PULSE SWITCHES for Controlling gates & roller shutters.

UPCOMING PRODUCTS

MODULAR SWITCHES

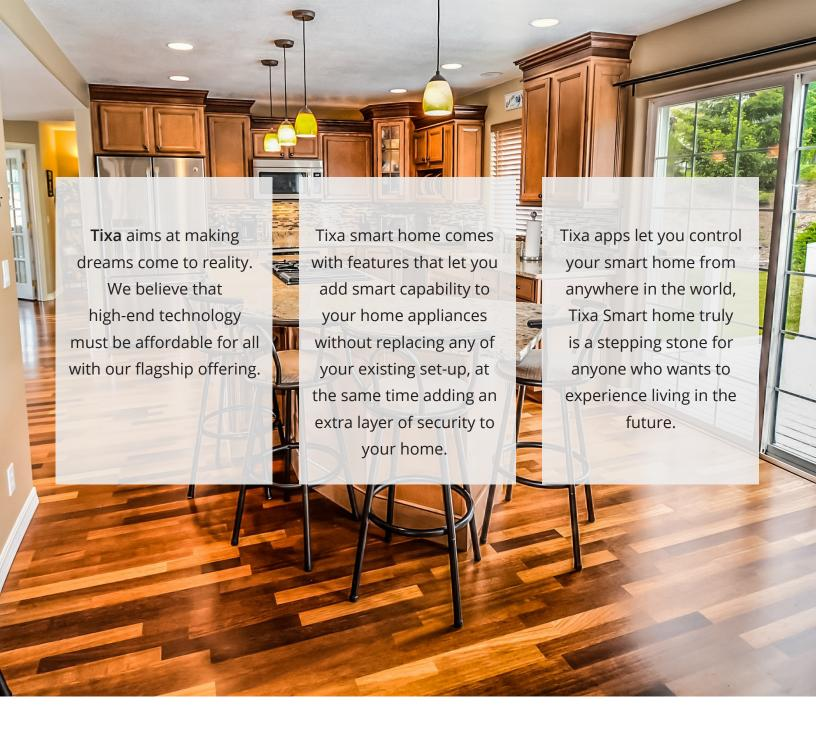
2 touch, 4 touch, 30A touch, Fan controller touch IR blaster module, Four sensors module

NFC SCENE TAGS

STANDALONE SENSORS

Gas leak sensor, Smoke detector senor, Temperature + Ambience light sensor

15 14



ESQUIRE INFOCOMM INDIA PVT LTD 9944447073 / 8940268443 / 8778925028 sales.esquirecbe@gmail.com